Dimensions of the Pyramid

Exterior Dimensions of the Great Pyramid

Pvr. ins.

Vertical height of apex above mean Socket level	-	5813.0101343+
Base-side length, between corner Sockets	-	9131.0549666+
Diagonal length of base, between corner Sockets	-	12913.2617725+
Diagonal length of base, at Platform level	-	12847.1764521+

Dimensions of the King's Chamber

Breadth, north to south walls	-	-	-	206.0658439+
Length (double the breadth)	-	-	-	412.1316879+
Height, first, i.e., floor to ceiling	-	-	-	230.3886174+
Height, second, i.e., the granite wa	alls alc	one	-	235.2432470+
Diagonal of end walls		-	-	309.0987659+
Diagonal of side walls		-	-	472.1561640+
Diagonal of floor (double the first	heigh	t) -	-	460.7772349+
Cubic Diagonal -		-	-	515.1646099+

Dimensions of the Ante-Chamber

-	-	-	116.2602026+
-	-	-	103.0329219+
-	-	-	41.2131687+
ıbov	ve w	ainscots	65.1704255+
-	-	-	149.4406510+
-	-	-	103.0329219+
-	-	-	111.8033988+
	- - ibov - -	 ubove w 	 bove wainscots

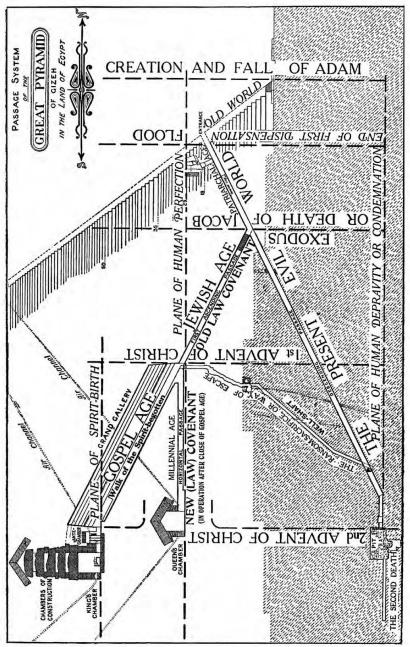
Dimensions of the Queen's Chamber

(According to the measurements of Professor W. M. Flinders Petrie*)

Length, east to west walls	-	-	-	-	-	226.1735819+
Breadth, north to south walls	-	-	-	-	-	205.6123472+
Height, north and south walls	-	-	-	-	-	184.2851046+
Height, to gable ridge line of ro	oof	-	-	-	-	245.0186692+

*NOTE—Professor C. Piazzi Smyth did not measure in the Queen's Chamber so accurately as Professor Petrie.

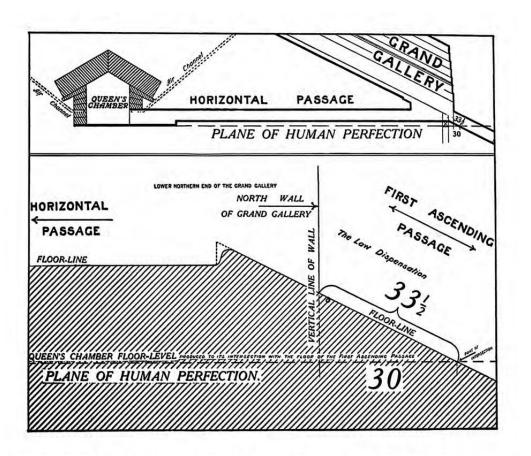
43

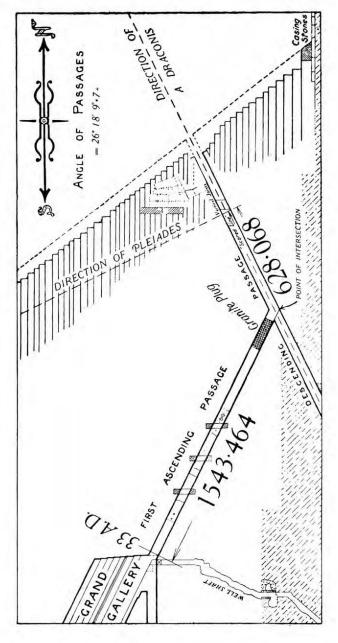



Passages of the Pyramid

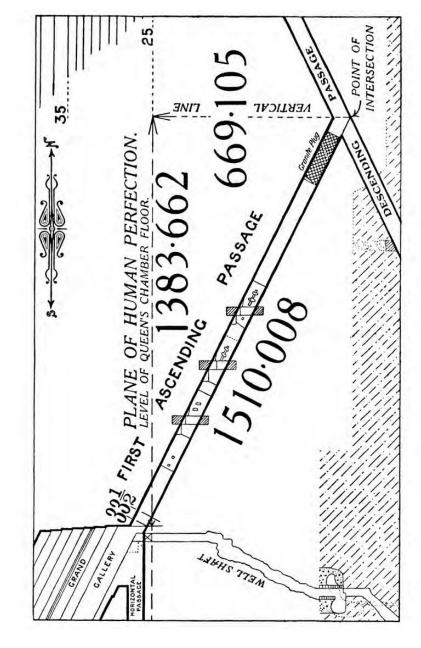
GREAT

THE



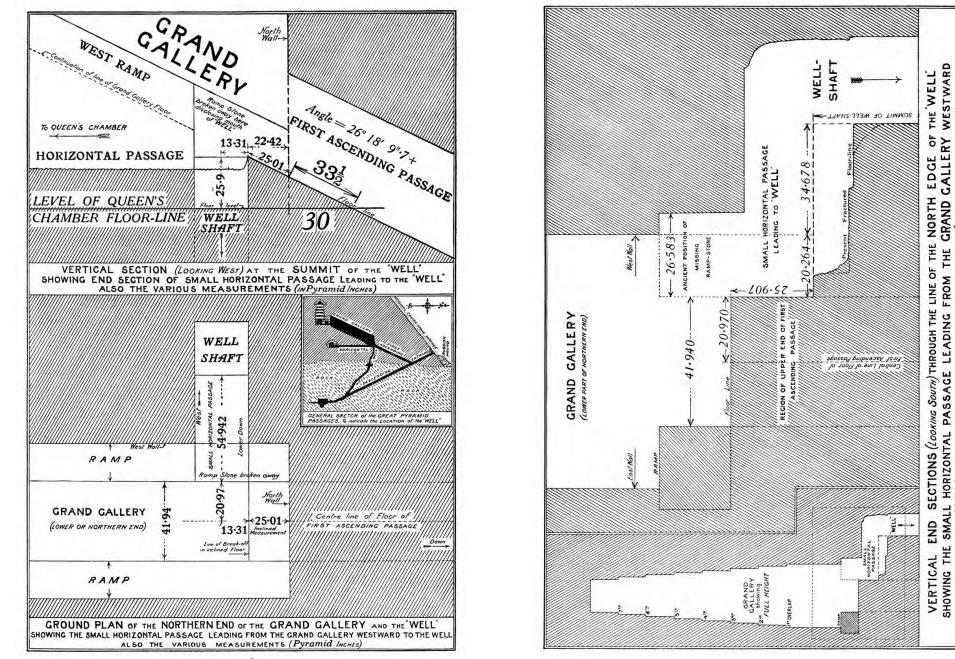






The Well Shaft

The Well Shaft Cross Section



WESTWARD

(PYRAMID INCHES)

LEADING FROM THE G US MEASUREMENTS

L, ALSO THE VARIOUS

WELI

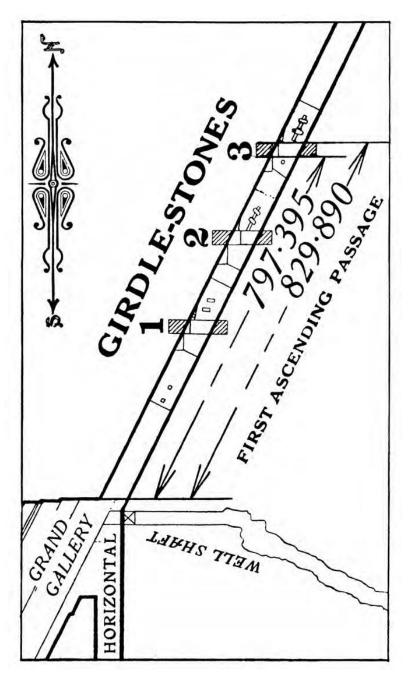
THE

PASSAGE

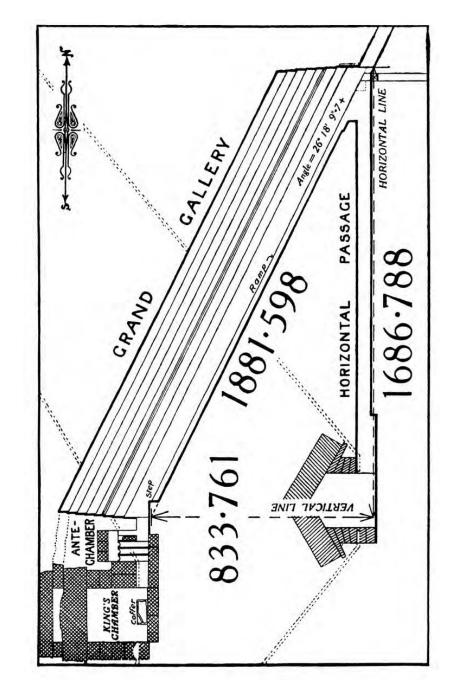
HORIZONTAL

SMALL

SHOWING THE 10 The Kingdom of Israel from Canaan to Gentile Times



The Gospel Age and Seven Times of Gentiles



End of Harvest of Second Dispensation

